RoHS Compliant



Broadband CATV, 18dB Coupler 5-1200 MHz

MACP-007727-CI07B0

Features

- Surface mount
- Typical coupling +18dB
- 260°C reflow compatible
- RoHS* compliant
- Available on tape and reel, reel quantity 1000

Description

M/A-COM's MACP-007727-CI07B0 is an 18dB broadband coupler in a low cost, surface mount package. It offers low loss, good isolation, good input/output matching and exceptional matching in return loss. Ideally suited for high volume CATV/ Broadband applications.

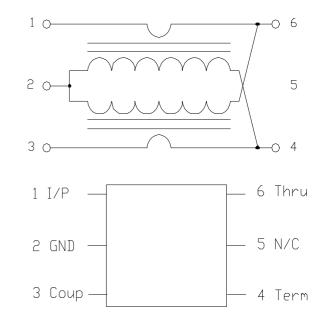


Pin Configuration

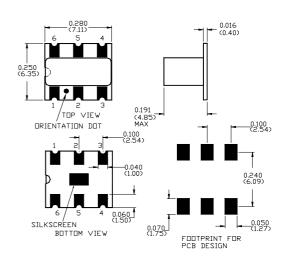
Pin No.	Function		
1	Input		
5	N/C		
2	Ground		
3	Coupled		
4	Isolated (external 75 Ohms termination)		
6	Output		

Part Number	Package		
MACP-007727-CI07B0	1000 piece reel		
MACP-007727-CT30TB	Test Board		

Schematic



Case Style: SM-123



Dimensions in inches [mm] Tolerance: .xx ± .02, .xxx ± .010

Note: Reference Application Note M513 for reel size information.

Commitment to produce in volume is not guaranteed.

^{*} Restrictions on Hazardous Substances, European Union Directive 2002/95/EC.

[•] India Tel: +91.80.4155721





Broadband CATV, 18dB Coupler 5-1200 MHz

MACP-007727-CI07B0

Electrical Specifications: $T_A = 25$ °C, $Z_0 = 75\Omega^1$

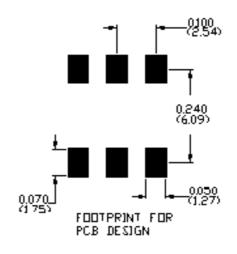
Parameter	Test Conditions	Units	Min	Тур	Max
Coupling	5 - 40 MHz 40 - 1000 MHz 1000 - 1200MHz	dB dB dB	- - -	18.2 18.2 18.7	18.3 20.0 22.0
Main Line Loss	5 - 1000 MHz 1000 - 1200 MHz	dB dB	-	1.00 1.40	1.25 1.8
Input Return Loss	5 - 40 MHz 40 - 1000 MHz 1000 - 1200 MHz	dB dB dB	25.0 23.0 19.0	27.3 31.9 23.4	- - -
Output Return Loss	5 - 40 MHz 40 - 1000 MHz 1000 - 1200 MHz	dB dB dB	25.0 230 19.0	29.20 27.10 21.24	-
Isolation	5 - 1000 MHz 1000 - 1200 MHz	dB dB	23.0 20.0	28.90 26.25	-
Coupling Return Loss	5 - 1000 MHz 1000 - 1200 MHz	dB dB	15.0 10.0	21.15 16.70	-

Absolute Maximum Ratings ^{1,2}

Parameter	Absolute Maximum			
Max Input Power	250mW			
DC current	30mA			
Operating Tempera- ture	-40°C to +85°C			
Storage Temperature	-55°C to +100°C			

- 1. Exceeding any one or combination of these limits may cause permanent damage to this device.
- 2. M/A-COM does not recommend sustained operation near these survivability limits.

Recommended PCB Configuration



[•] North America Tel: 800.366.2266 • Europe Tel: +353.21.244.6400 • India Tel: +91.80.4155721 • China Tel: +86.21.2407.1588

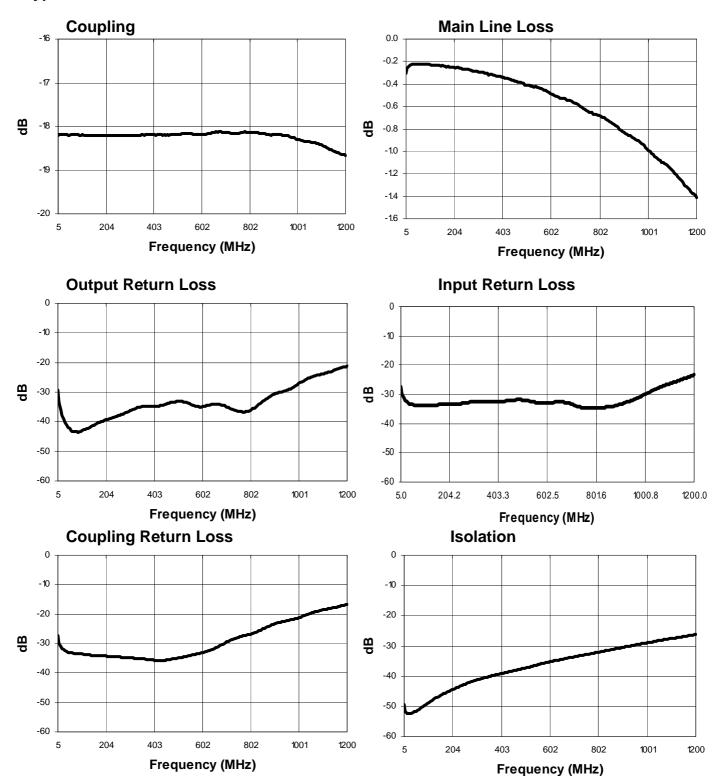




Broadband CATV, 18dB Coupler 5-1200 MHz

MACP-007727-CI07B0

Typical Performance Curves $T_A = 25$ °C, $Z_0 = 75\Omega$



ADVANCED: Data Sheets contain information regarding a product M/A-COM Technology Solutions is considering for development. Performance is based on target specifications, simulated results, and/or prototype measurements. Commitment to develop is not guaranteed.

PRELIMINARY: Data Sheets contain information regarding a product M/A-COM Technology

3

PRELIMINARY: Data Sheets contain information regarding a product M/A-COM Technology Solutions has under development. Performance is based on engineering tests. Specifications are typical. Mechanical outline has been fixed. Engineering samples and/or test data may be available. Commitment to produce in volume is not guaranteed.

• North America Tel: 800.366.2266 • Europe Tel: +353.21.244.6400

India Tel: +91.80.4155721
 China Tel: +86.21.2407.1588

Visit www.macomtech.com for additional data sheets and product information.